LIGHTING REPUBLIC.

LIGHTING REPUBLIC.

Index

BODE

74 Wall Light

CANOPIES

- 131 Single Canopy
- 131 Ceiling Plate
- 132 Recessed Canopy

DOME AIR

18 Wall Light

DOVER

- 68 3lt Linear Pendant Light
- 69 4lt Linear Pendant Light
- 70 Lantern Pendant Light

LILLE

- 126 Wall Light
- 129 2lt Wall/Ceiling Light

LUMINA

114 Ceiling Light

ORB

- 90 Mirror Wall Light
- 92 Short Arm Wall Light
- 95 Long Arm Wall Light

ORB AIR

12 Pendant Light

ORB DOME

- 108 Mirror Wall Light
- 109 Short Arm Wall Light
- 110 Long Arm Wall Light

ORB LEDGE

118 Outdoor Wall Light

ORB MAX

25 Pendant Light

ORB SUR

- 100 Wall Light
- 103 Mini Wall Light

ORGANIC

30 Pendant Light

PARLOUR

- 38 Pendant Light
- 39 Ring Pendant Light
- 40 Sphere Pendant Light
- 43 Elong Pendant Light
- 44 Curve Pendant Light
- 47 Glass Pendant Light
- 48 Geo Pendant Light

PARLOUR LITE

- 52 Pendant Light
- 53 Ring Pendant Light
- 54 Sphere Pendant Light
- 57 Elong Pendant Light
- 58 Curve Pendant Light
- 6] Glass Pendant Light
- 62 Geo Pendant Light

SHADOW

- 78 Mini Wall Light
- 81 Long Wall Light
- 84 Wall Light

STAK

34 Pendant Light

TUVA

122 Outdoor Wall Light

LIGHTING REPUBLIC

Creating timeless elegance

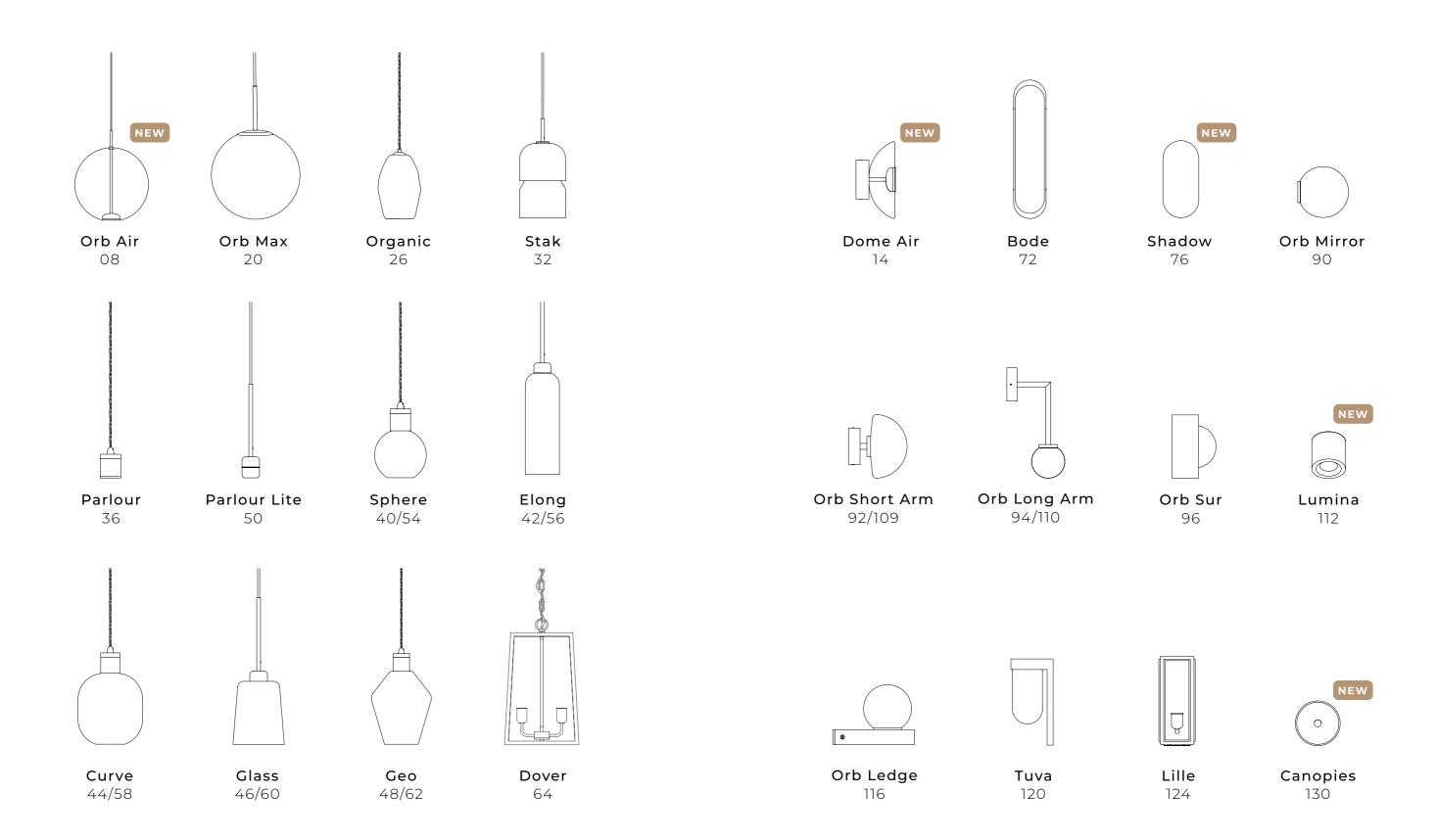


Established in 2012, Lighting Republic is an Australian born lighting brand, set out to design and manufacture timeless and elegant light fixtures suited to the refined and relaxed way of life down under.

Using honest materials and artisanal manufacturing techniques, the Lighting Republic brand has become synonymous with classic design, quality product and excellent attention to detail.

The products are designed and considered to be used in various types of locations from residential to hospitality and many other commercial applications.

Collections





Orb Air Collection

The Orb Air Pendant Light exudes an ethereal charm, where impeccable craftsmanship meets visionary design. Each element has been skilfully crafted to evoke a sense of graceful weightlessness. The borosilicate glass sphere, with its flawless clarity and seamless contour, serves as the centrepiece, capturing and refracting light with an otherworldly allure.

The interplay of light and shadow accentuates its timeless elegance, making it a mesmerising focal point in any setting. Whether suspended alone or clustered in harmonious arrangements, Orb Air transcends the boundaries of contemporary aesthetics, offering a seamless blend of modern sophistication and enduring beauty.





ORB AIR





Frosted / Small LR.i02.56.180.FR.OB



Clear / Medium LR.i02.56.230.CL.OB



Clear / Large LR.i02.56.280.CL.OB



Frosted / Medium LR.i02.56.230.FR.OB

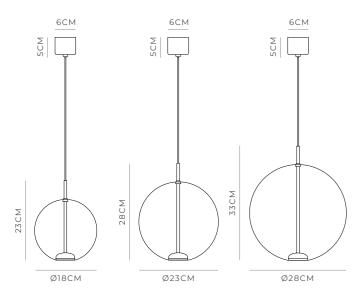


Frosted / Large LR.i02.56.280.FR.OB

DESCRIPTION

Orb Air Pendant Light showcases a borosilicate glass sphere, meticulously crafted to evoke a sophisticated weightlessness. A refined brass rod intersects the sphere, housing a radiant dimmable LED light source.

Orb Air's familiar yet captivating form emanates a celestial ambience, providing the perfect fusion of contemporary aesthetics and timeless elegance.



PRODUCT DETAILS

Application Indoor Pendant Light

Dimensions

Small: H23 x Ø18cm Medium: H28 x Ø23cm Large: H33 x Ø28cm

Materials

Shade: Glass Fixture: Aluminium

Finishes

Shade: Clear or Frosted Fixture: Old Brass

Light Source

LED 4W 2700K

CRI

+90

Dimming


TRIAC

Cord

Max 600cm

NOTES

Available in three sizes and two different finishes. Orb Air offers versatility in arrangement, whether as individual suspensions, or in cluster combinations.





Dome Air Collection

The Dome Air Wall Light embodies a perfect harmony of modern sophistication and minimalism. Each element is meticulously designed to create a sense of refined simplicity. The result is a fixture that exudes an air of understated elegance and timeless versatility.

Whether adorning a hallway, illuminating a living room, or enhancing a bedroom's ambiance, the Dome Air Wall Light seamlessly blends with a variety of interior styles. Its minimalist aesthetic ensures it complements a wide range of interior designs, providing a sophisticated lighting solution that is as beautiful as it is functional.





DOME AIR

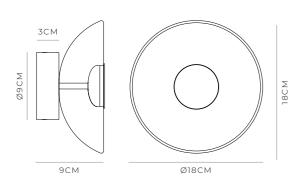


Clear LR.i01.70.DM.CL.OB

DESCRIPTION

Dome Air Wall Light features a borosilicate glass shade and a central brass accent. A refined brass rod intersects the shade, housing a dimmable LED light source.

Exuding sophistication and contemporary flair, its minimalist aesthetic lends it a timeless and versatile appeal for any interior space.





Frosted LR.i01.70.DM.FR.OB

PRODUCT DETAILS

ApplicationIndoor Wall Light

Dimensions
H18 x W18 x D9CM

Materials

Shade: Borosilicate Glass Fixture: Aluminium

Finishes

Shade: Clear or Frosted Fixture: Old Brass

Light Source LED 4W 2700K

CRI

+90

Dimming TRIAC

IP Rating

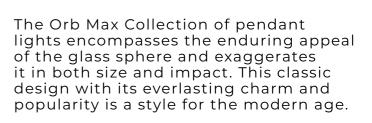
NOTES

Its IP44 rating makes it suitable for bathrooms, offering protection against moisture.





Orb Max Collection



Striking in its simplicity and crafted to perfection from white glass with monochromatic accents, the Orb Max collection emits a glow that will permeate a room with softness and warmth. This oversized orb brings an impressive presence to any interior space.





Orb Max Large, Textured White





ORB MAX



Large / Textured Black LR.i02.55.L.BL



Extra Large / Textured Black LR.i02.55.XL.BL

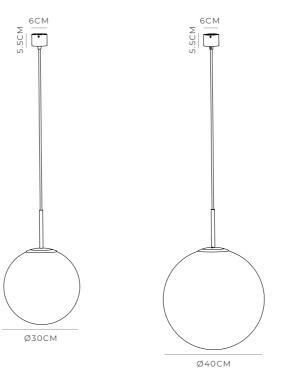
Large / Textured White LR.i02.55.L.WH



Extra Large / Textured White LR.i02.55.XL.WH

DESCRIPTION

With an emphasis on the curvature and smoothness of a simple sphere, the Orb Max Pendant Light is the Indoor Pendant Light perfect addition to any residential or commercial space.



PRODUCT DETAILS

Application

Dimensions Large: Ø30cm Extra Large: Ø40cm

Materials

Shade: Mouth-Blown Glass Fixture: Aluminium

Finishes Shade: White

Fixture: Textured Black or Textured White

Light Source E27 Max 9W LED

Cord Max 200cm

NOTES

The delicateness of the pendant's petite cable juxtaposed with the bold circular shape of the pendant lends itself to a minimal and contemporary look.

LIGHTING REPUBLIC

Organic Collection

The Organic collection features a characteristic contour in its form. Energetic and asymmetrical, each glass shade is individually mouth-blown and hand-formed to give it a unique shape - no two pendants are ever the same.

The way that light beams through the contours of each different glass surface provides a thrilling light diffusion.

Presents beautifully as an individual piece or can be used within a cluster arrangement to form an elegant and unique feature.







Organic Medium, Iron, Clear

ORGANIC



Medium / Old Brass / White LR.i02.88.M.OB.WH



Large / Old Brass / White LR.i02.88.L.OB.WH



Medium / Iron / White LR.i02.88.M.IRN.WH



Large / Iron / White LR.i02.88.L.IRN.WH



Medium / Old Brass / Clear LR.i02.88.M.OB



Large / Old Brass / Clear LR.i02.88.L.OB



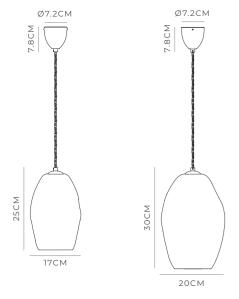
Medium / Iron / Clear LR.i02.88.M.IRN



Large / Iron / Clear LR.i02.88.L.IRN

DESCRIPTION

The Organic fitting features a bespoke turned and cast brass suspension that is delicately suspended by a twisted black cloth cord and is available in an aged brass or timeless iron finish.



PRODUCT DETAILS

ApplicationIndoor Pendant Light

Dimensions

Medium: H25 x W17cm Large: H30 x W20cm

Materials

Shade: Mouth-Blown Glass Fixture: Brass

Finishes

Shade: Clear or White Fixture: Old Brass or Iron

Light Source E27 Max 9W LED

Cord Max 200cm

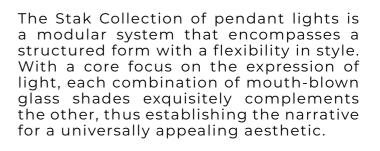
NOTES

The varied thickness and unique details in the glass adds a subtle honesty to this product making it truly one of a kind.





Stak Collection



With the confident air of classic design, this bold and minimal collection will sit comfortably in any contemporary interior setting, as an individual suspension or in composition for a more impactful presence.



STAK



Clear / Clear LR.i02.65.T.CL + LR.i02.65.B.CL + LR.i02.65.WH.SSP



Smoke / Clear LR.i02.65.T.SM + LR.i02.65.B.CL + LR.i02.65.WH.SSP



White / Clear LR.i02.65.T.WH + LR.i02.65.B.CL + LR.i02.65.WH.SSP



Clear / White LR.i02.65.T.CL + LR.i02.65.B.WH + LR.i02.65.WH.SSP



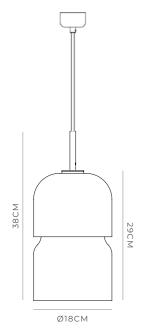
Smoke / White LR.i02.65.T.SM + LR.i02.65.B.WH + LR.i02.65.WH.SSP



White / White LR.i02.65.T.WH + LR.i02.65.B.WH + LR.i02.65.WH.SSP

DESCRIPTION

Stak Pendant Light is a celebration of versatility, making it ideal for many interiors. The unique and simple form of two stacked mouth-blown glass shades allows the glass to express itself through light. A minimal pendant light with an abundance of style that is sure to become a classic.



PRODUCT DETAILS

ApplicationIndoor Pendant Light

Dimensions H38 x Ø18

Materials Shade: Glass

Fixture: Aluminium

Finishes

Top Shade: Clear, Smoke

or White

Base Shade: Clear or White

Fixture: Textured White

Light Source E27 Max 9W LED

Cord

Max 200cm

NOTES

A configurable fitting, the top shade is available in a clear, smoke, or white finish while the base has a clear or white glass option.



Stak White, Clear



Parlour Collection

The Parlour modular suspension collection is robust and accentuates the simplicity of timeless design. The Parlour collection is crafted from solid brass and presented in old brass and iron finishes. Minimal and versatile, that it can be used on its own or complemented with various accessories.

There is a steadiness in its construction that contrasts vigour and elegance. Parlour is a collection that is steeped in historical inspiration yet leaps forward to the future to create a classic sleek collection.

PARLOUR



Old Brass LR.i02.25.0B

LR.i02.25.IRN

DESCRIPTION

The Parlour Pendant Light is contemporary and minimal, making it an aesthetically pleasing addition for a variety of interiors. Though it may seem quite small in stature, the sturdiness and detail in its craftsmanship is undeniable.



PRODUCT DETAILS

Application Indoor Pendant Light

Dimensions H8.5 x Ø6cm

Materials Brass

Finishes Old Brass or Iron

Light Source E27 Max 9W LED

Cord Max 200cm

NOTES

Minimal and versatile enough to be fitted with an assortment of accessories. Parlour is modular with a wide range of possibilities.

PARLOUR RING

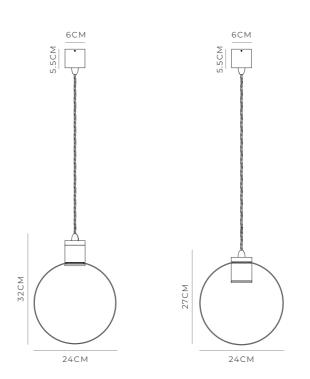


LR.i02.25.OB + LR.A35.RNG.OB

LR.i02.25.IRN + LR.A35.RNG.OB

DESCRIPTION

The Parlour Ring accessory is made using solid brass and features a smooth and refined textural quality. The Ring accessory transforms the Parlour from being understated into a statement piece.



PRODUCT DETAILS

Application Indoor Pendant Light

Dimensions

Ring: Ø24 x W5cm Fixture: H8.5 x Ø6cm

Materials

Brass

Finishes Ring: Old Brass

Fixture: Old Brass or Iron

Light Source E27 Max 9W LED

Cord Max 200cm

NOTES

The Parlour Ring can be installed in either the top or bottom position for different effects.

PARLOUR SPHERE



Old Brass or Iron / White LR.i02.25.OB or LR.i02.25.IRN + LR.A01.004.WH



Old Brass or Iron / Smoke LR.i02.25.OB or LR.i02.25.IRN + LR.A01.004.SM



Old Brass or Iron / Clear LR.i02.25.OB or LR.i02.25.IRN + LR.A01.004.CL



Old Brass or Iron / Amber LR.i02.25.OB or LR.i02.25.IRN + LR.A01.004.SM

DESCRIPTION

The Parlour Sphere reveals a luxe detail in the beautifully thick mouth blown glass element that encompasses the globe and transmits a beautiful glow through the glass. Suspended by the solid brass lamp holder, this truly is timeless elegance.



PRODUCT DETAILS

ApplicationIndoor Pendant Light

Dimensions Shade: H14.5 x Ø16cm

Fixture: H8.5 x Ø6cm

Materials Shade: Glass Fixture: Brass

Finishes

Shade: White, Clear, Smoke or Amber Fixture: Old Brass or Iron


Light Source E27 Max 9W LED

Cord

Max 200cm

NOTES

Glass shades available in four finishes that can be mixed and matched to achieve a unique composition and effect.



Parlour Elong Old Brass, Clea

PARLOUR ELONG



Old Brass or Iron / White



Iron or Old Brass / Smoke LR.i02.25.IRN or LR.i02.25.OB + LR.A01.007.SM

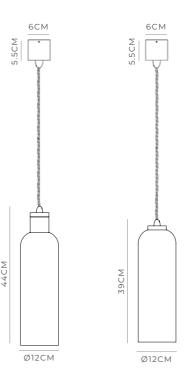
Old Brass or Iron / Clear LR.i02.25.OB or LR.i02.25.IRN + LR.A01.007.CL



Iron or Old Brass / Amber LR.i02.25.IRN or LR.i02.25.OB + LR.A01.007.AM

DESCRIPTION

The Parlour Elong glass is classically transitional and elegantly stylish. The variety of finishes combined with a brass suspension provides a beautiful luxe product suited to many environments.



PRODUCT DETAILS

ApplicationIndoor Pendant Light

Dimensions

Shade: H36 x Ø12cm Fixture: H8.5 x Ø6cm

Materials Shade: Glass Fixture: Brass

Finishes

Shade: White, Clear, Smoke or Amber Fixture: Old Brass or Iron

Light Source E27 Max 9W LED

Cord Max 200cm

NOTES

The glass can be installed in two different positions to elongate or shorten the height of the fitting.

PARLOUR CURVE



Old Brass / White LR.i02.25.OB + LR.A01.006.WH



Old Brass / Clear LR.i02.25.OB + LR.A01.006.CL



Old Brass / Smoke LR.i02.25.OB + LR.A01.006.SM



Iron / White LR.i02.25.IRN + LR.A01.006.WH



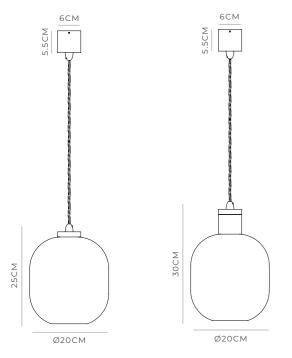
Iron / Clear LR.i02.25.IRN + LR.A01.006.CL



Iron / Smoke

DESCRIPTION

The Parlour Curve offers a timeless elegance in style and a silky softness in mood and tone. As much as it is a statement piece, the Parlour Curve adds a touch of finesse to interiors. The boldness in its form is balanced by the preciseness of its finish.



PRODUCT DETAILS

Application Indoor Pendant Light

Dimensions Shade: H22 x Ø20cm

Fixture: H8.5 x Ø6cm

Materials Shade: Glass Fixture: Brass

Finishes

Shade: White, Clear

or Smoke

Fixture: Old Brass or Iron

Light Source E27 Max 9W LED

Cord

Max 200cm



LR.i02.25.IRN + LR.A01.006.SM



The glass can be installed in two different positions to elongate or shorten the height of the fitting.



Parlour Curve Old Brass, Clear

Parlour Glass Brass, Square - Round

PARLOUR GLASS



Old Brass / Round - Round LR.i02.25.OB + LR.A01.003



Old Brass / Square - Round LR.i02.25.OB + LR.A01.002



Old Brass / Square - Square LR.i02.25.OB + LR.A01.001



Iron / Round - Round LR.i02.25.IRN + LR.A01.003



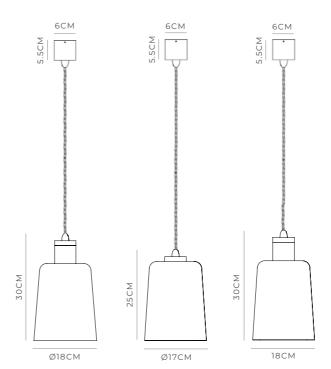
Iron / Square - Round LR.i02.25.IRN + LR.A01.002



Iron / Square - Square LR.i02.25.IRN + LR.A01.001

DESCRIPTION

The Parlour Glass Pendant Light reveals a contrast of antique flair but with a modern twist. Timeless in its design, the Parlour Glass is a superb selection to complement luxurious motifs within any space.



PRODUCT DETAILS

ApplicationIndoor Pendant Light

Dimensions
Round - Round:
H21.5 x Ø18cm
Square - Round:
H21.5 x Ø17cm
Square - Square:

H21.5 x W18cm Fixture: H8.5 x Ø6cm

Materials Shade: Glass Fixture: Brass

Finishes
Shade: Clear Vintage
Fixture: Old Brass or Iron

Light Source E27 Max 9W LED

Cord Max 200cm

NOTES

The glass can be installed in two different positions to elongate or shorten the height of the fitting.

Have a look at the unique shade that has a square top with a round base that reminds us of a luxurious vintage whisky tumbler.

PARLOUR GEO





Iron / White LR.i02.25.IRN + LR.A01.005.WH



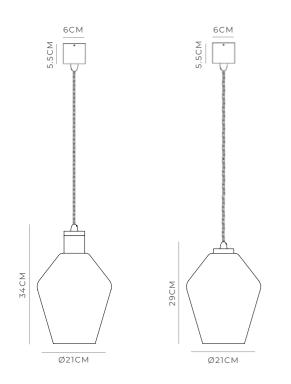
Old Brass / Clear LR.i02.25.OB + LR.A01.005.CL



Iron / Clear LR.i02.25.IRN + LR.A01.005.CL

DESCRIPTION

The Parlour Geo Pendant Light is contemporary and minimal with a shade that features a geometric shape that has been streamlined by its smooth curves to counteract its angularity.



PRODUCT DETAILS

Application Indoor Pendant Light

Dimensions

Shade: H26 x Ø21cm Fixture: H8.5 x Ø6cm

Materials Shade: Glass Fixture: Brass

Finishes

Shade: White or Clear Fixture: Old Brass or Iron

Light Source E27 Max 9W LED

Cord Max 200cm

NOTES

The glass can be installed in two different positions to elongate or shorten the height of the fitting.





Parlour Lite Collection

Complementing our signature Parlour Collection is the Parlour Lite Collection, where the suspension presents a sleek, architectural and contemporary aesthetic. Though it may seem quite understated, the sturdiness and detail in its craftsmanship is undeniable.

The core essence that runs throughout this collection is that it is monochromatic. Allowing it to be an aesthetically pleasing addition for a wide variety of interiors. Minimal and versatile enough to be fitted with an assortment of accessories.



PARLOUR LITE



Textured Black LR.i02.26.BL

Textured White LR.i02.26.WH

DESCRIPTION

The Parlour Lite Pendant Light is sleek and contemporary, making it an aesthetically pleasing addition for a variety of interiors. Though it may seem quite understated, the sturdiness and detail in its craftsmanship is undeniable.



PRODUCT DETAILS

ApplicationIndoor Pendant Light

Dimensions H7 x Ø6cm

Materials Aluminium

FinishesTextured Black
or Textured White

Light Source E27 Max 9W LED

Cord Max 200cm

52

NOTES

Minimal and versatile enough to be fitted with an assortment of accessories. Parlour Lite is modular with a wide range of possibilities.

PARLOUR LITE RING



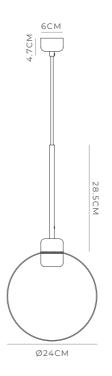
Textured Black LR.i02.26.BL + LR.A35.RNG.OB

Taxtured White

Textured White LR.i02.26.WH + LR.A35.RNG.OB

DESCRIPTION

The Parlour Lite Ring is carefully formed in solid brass with a textural quality that is smooth and refined. A subtle accessory to enhance any space.



PRODUCT DETAILS

ApplicationIndoor Pendant Light

Dimensions Ring: Ø24 x W5cm Fixture: H7 x Ø6cm

Materials Ring: Brass Fixture: Aluminium

Finishes
Ring: Old Brass
Fixture: Textured Black
or Textured White

Light Source E27 Max 9W LED

Cord Max 200cm


53

NOTES

The Parlour Lite Ring is a hybrid of the Lite suspension with the Ring accessory.

PARLOUR LITE SPHERE





Textured Black or Textured White / Smoke LR.i02.26.BL or LR.i02.26.WH + LR.A01.004.SM



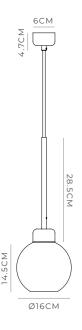
Textured Black or Textured White / Clear LR.i02.26.BL or LR.i02.26.WH + LR.A01.004.CL



Textured Black or Textured White / Amber LR.i02.26.BL or LR.i02.26.WH + LR.A01.004.AM

DESCRIPTION

The compact suspension combined with the thick glass sphere add an architectural elegance to any interior space. Can be used as an individual piece or in a cluster for more impact.



PRODUCT DETAILS

Application Indoor Pendant Light

Dimensions Shade: H14.5 x Ø16cm

Fixture: H7 x Ø6cm

Shade: Glass Fixture: Aluminium

Materials

Finishes Shade: White, Clear,

Smoke or Amber Fixture: Textured Black or Textured White


Light Source E27 Max 9W LED

Cord Max 200cm

NOTES

The Parlour Lite Sphere is a hybrid of the Lite suspension with the Sphere glass shade.





Parlour Lite Curve Textured White, Smoke

PARLOUR LITE ELONG



Textured Black or Textured White / White LR.i02.26.BL or LR.i02.26.WH + LR.A01.007.WH



Textured Black or Textured White / Clear LR.i02.26.BL or LR.i02.26.WH + LR.A01.007.CL



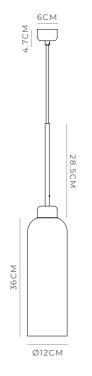
Textured Black or Textured White / Smoke LR.i02.26.BL or LR.i02.26.WH + LR.A01.007.SM



Textured Black or Textured White / Amber LR.i02.26.BL or LR.i02.26.WH + LR.A01.007.AM

DESCRIPTION

The compact suspension is sleek and contemporary while the shade reveals a contrast of antique flair with a modern twist through its elongated form.



PRODUCT DETAILS

ApplicationIndoor Pendant Light

Dimensions Shade: H36 x Ø12cm Fixture: H7 x Ø6cm

Materials Shade: Glass Fixture: Aluminium

Finishes
Shade: White, Clear,
Smoke or Amber
Fixture: Textured Black
or Textured White

Light Source E27 Max 9W LED

Cord Max 200cm

NOTES

The Parlour Lite Elong Pendant is a hybrid of the Lite suspension with the Elong glass shade.

PARLOUR LITE CURVE



Textured White / White LR.i02.26.WH + LR.A01.006.WH



Textured White / Clear LR.i02.26.WH + LR.A01.006.CL



Textured White / Smoke LR.i02.26.WH + LR.A01.006.SM



Textured Black / White LR.i02.26.BL + LR.A01.006.WH



Textured Black / Clear LR.i02.26.BL + LR.A01.006.CL



Textured Black / Smoke LR.i02.26.BL + LR.A01.006.SM

DESCRIPTION

The compact suspension is sleek and contemporary while the shade could be seen as ample due to its shape but in contrast, is subtle in personality.



PRODUCT DETAILS

ApplicationIndoor Pendant Light

Dimensions Shade: H22 x W20cm Fixture: H7 x Ø6cm

Materials Shade: Glass Fixture: Aluminium

Finishes
Shade: White, Clear

Fixture: Textured Black or Textured White

Light Source E27 Max 9W LED

Cord Max 200cm

or Smoke

NOTES

The Parlour Lite Curve is a hybrid of the Lite suspension with the Curve glass shade.



Parlour Lite Curve Textured Black, White

Parlour Lite Glass
Textured White, Round Round

PARLOUR LITE GLASS



Textured Black / Round - Round LR.i02.26.BL + LR.A01.003



Textured Black / Square - Round LR.i02.26.BL + LR.A01.002



Textured Black / Square - Square LR.i02.26.BL + LR.A01.001



Textured White / Round - Round LR.i02.26.WH + LR.A01.003



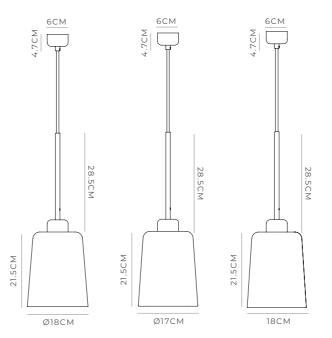
Textured White / Square - Round LR.i02.26.WH + LR.A01.002



Textured White / Square - Square LR.i02.26.WH + LR.A01.001

DESCRIPTION

The Parlour Lite Glass Pendant reveals a contrast of vintage flair but with a modern twist. Timeless in its design, the Parlour Lite Glass is a superb selection to complement luxurious motifs within any space.



PRODUCT DETAILS

ApplicationIndoor Pendant Light

Dimensions
Round - Round:
H21.5 x Ø18cm
Square - Round:
H21.5 x Ø17cm
Square - Square:

H21.5 x W18cm Fixture: H7 x Ø6cm

Materials Shade: Glass Fixture: Aluminium

Finishes

Shade: Clear Vintage Fixture: Textured Black or Textured White

Light Source E27 Max 9W LED

Cord Max 200cm

NOTES

The Parlour Lite Glass is a hybrid of the Lite suspension with one of the three differently shaped glass shades.

PARLOUR LITE GEO



Textured Black / White



Textured White / White LR.i02.26.WH + LR.A01.005.WH



Textured Black / Clear LR.i02.26.BL + LR.A01.005.CL



Textured White / Clear LR.i02.26.WH + LR.A01.005.CL

DESCRIPTION

The compact suspension is sleek and contemporary while the shade features a geometric shape that has been streamlined by its smooth curves to counteract its angularity.



PRODUCT DETAILS

Application Indoor Pendant Light

Dimensions Shade: H26 x W21cm

Fixture: H7x Ø6cm

Materials Shade: Glass Fixture: Aluminium

Finishes

Shade: White or Clear Fixture: Textured Black or Textured White

Light Source E27 Max 9W LED

Cord Max 200cm

NOTES

The Parlour Lite Geo is a hybrid of the Lite suspension with the Geo glass shade.



Parlour Lite Geo Textured Black, Clear



Dover Collection

The Dover Collection features a timeless and universal design that brings a sense of modernity to what would be considered a traditional lantern style of lighting.

The Dover Collection's large scale and Old Bronze finish elicit robust characteristics. This is contrasted by the airiness that is seen in the spaciousness within the shade. The delicateness from diffusion of the light becomes the focal point of this substantial collection.





DOVER 3lt LINEAR

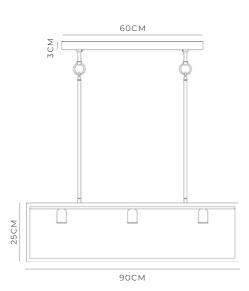


3 Light / Clear LR.i02.73.009.CL

3 Light / Frosted LR.i02.73.009.FR

DESCRIPTION

The Dover linear pendant is produced by hand in solid brass and incorporates quality tempered glass fixed panels. Available in either clear or a modernised frosted version.



PRODUCT DETAILS

ApplicationIndoor Pendant Light

Dimensions H25 x W90 x L18cm

Materials

Shade: Tempered Glass Fixture: Brass

Finishes

Shade: Clear or Frosted Fixture: Old Bronze

Light Source 3 x E27 Max 9W LED

Rods Max 200cm

NOTES

Item supplied with set of rods – 6 x 50cm and 4 x 25cm

DOVER 4lt LINEAR



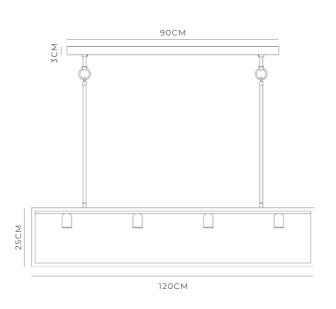
4 Light / Clear LR.i02.73.008.CL



4 Light / Frosted LR.i02.73.008 FR

DESCRIPTION

The Dover linear pendant is produced by hand in solid brass and incorporates quality tempered glass fixed panels. The impressive 120cm length creates an instant statement in any environment.



PRODUCT DETAILS

ApplicationIndoor Pendant Light

Dimensions H25 x W120 x L18cm

Materials

Shade: Tempered Glass Fixture: Brass

Finishes

Shade: Clear or Frosted
Fixture: Old Bronze

Light Source 4 x E27 Max 9W LED

Rods Max 200cm


NOTES

Item supplied with set of rods – 6 x 50cm and 4 x 25cm

DOVER LANTERN



2 Light / Clear LR.i03.73.002.CL



2 Light / Frosted LR.i03.73.002 FR



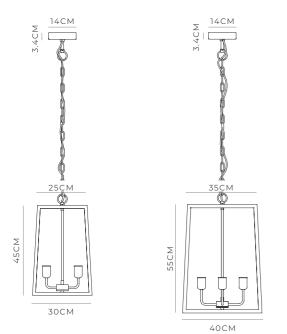
4 Light / Clear LR.i03.73.003.CL



4 Light / Frosted LR.i03.73.003 FR

DESCRIPTION

The Dover Lantern Pendant Light was inspired by the pre-electric gas lights of towns in 19th century England and France. A beautiful addition to living areas, above kitchen islands or to the entrance of a home.



PRODUCT DETAILS

Application

Indoor Pendant Light

Dimensions

2 Light: H45 x Base W30 x Top W25 x L30cm 4 Light: H55 x Base W40 x Top W35 x L40cm

Materials

Shade: Tempered Glass Fixture: Brass

Finishes

Shade: Clear or Frosted Fixture: Old Bronze

Light Source


2 x E27 Max 9W LED 4 x E27 Max 9W LED

Chain

Max 200cm



Fittings are all handcrafted using traditional artisan techniques then skillfully aged to achieve the beautiful patina.



Dover Lantern 4 Light, Frosted



The Bode Collection imbues a sense of strength and solidity balanced with a delicately elegant silhouette. Incorporating minimal elongated shapes and simple metal accents, this collection has a timeless allure with a modern twist. Crafted from glass and aluminium and presented with an Iron or Old Brass finish for a multi-faceted aesthetic.

The versatility of this wall light collection allows it to successfully blur the lines between traditional and contemporary settings.



BODE



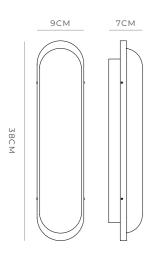
Old Brass LR.i01.85.0B



LR.i01.85.IRN

DESCRIPTION

Bode Wall Light utilises quality materials to create a fixture that has both a simple and effortless elegance Indoor Wall Light combined with an enduring charm and longevity. A beautiful wall light that will comfortably sit in any interior setting from modern and minimalist to the more traditional aesthetic.



PRODUCT DETAILS

Application

Dimensions H38 x W9 x L7cm

Materials Shade: Glass

Fixture: Aluminium Finishes

Shade: White

Fixture: Old Brass or Iron

Light Source LED 10W 2700K


CRI +90

Dimming TRIAC

IP Rating IP65

NOTES

The elongated white glass shade is encased by an aluminium frame available in either an Old Brass or Iron finish.



Bode Old Brass




Shadow Collection

The Shadow Collection is a superb architectural addition to any contemporary space. The Shadow Wall Light adorns any space as it lights up celestially. The diffused light exerts a halo-like illumination from behind the flat shade to create soft and comfortable light.

For spaces that require minimal decor, the Shadow Wall Light is the perfect way to captivate with soft lighting. Like the Orb Collection, Shadow's glowing illumination lightens not just the room but the mood.



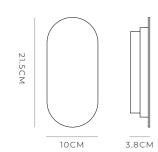
SHADOW MINI



Mini LR.i01.60.MINI.WH

DESCRIPTION

Shadow Mini Wall Light features a diffused light that exerts a halo-like illumination from behind the elongated flat shade to create soft and comfortable light. The Shadow Mini fitting can be installed horizontally or vertically to Shadow is the perfect way to captivate soft lighting within any space.



PRODUCT DETAILS

Application Indoor Wall Light

Dimensions H21.5 x W10 x D3.8cm

Materials Aluminium

Finish Satin White

Light Source LED 6W 3000K


CRI +90

Dimming TRIAC

NOTES


The Shadow Mini Wall Light is dimmable with leading edge and trailing edge dimmers.

The Shadow fitting can also be installed on the ceiling to be used as an indirect light source that is close to ceiling.





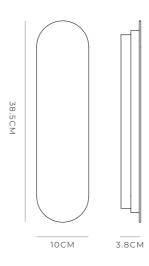
SHADOW LONG



Long LR.i01.60.LNG.WH

DESCRIPTION

Shadow Long Wall Light features a diffused light that exerts a halo-like illumination from behind the elongated flat shade to create soft and comfortable light. The Shadow Long fitting can be installed horizontally or vertically. Shadow is the perfect way to captivate soft lighting within any space.



PRODUCT DETAILS

ApplicationIndoor Wall Light

Dimensions H38.5 x W10 x D3.8

Materials Aluminium

Finish Satin White

Light Source LED 10W 3000K

CRI +90

> **Dimming** TRIAC


NOTES

The Shadow Long Wall Light is dimmable with leading edge and trailing edge dimmers.

The Shadow fitting can also be installed on the ceiling to be used as an indirect light source that is close to ceiling.



SHADOW



Medium | Wall LR.i01.60.M.WH



Large | Wall LR.i01.60.L.WH



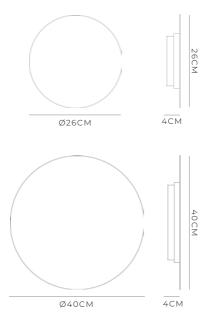
Medium | Ceiling LR.i01.60.M.WH



Large | Ceiling LR.i01.60.L.WH

DESCRIPTION

Shadow Wall Light adorns any space as it lights up celestially. The diffused light exerts a halo-like illumination from behind the flat sphere shade to create soft and comfortable light. Shadow is the perfect way to captivate soft lighting within any space.



PRODUCT DETAILS

ApplicationIndoor Wall Light or
Ceiling Light

Dimensions Medium: Ø26cm Large: Ø40cm

Materials Aluminium

Finish White

Light Source LED 10W 3000K

CRI +90

Dimming TRIAC

NOTES

The Shadow Wall Light is dimmable with leading edge and trailing edge dimmers.

The Shadow fitting can also be installed on the ceiling to be used as an indirect light source that is close to ceiling.



Shadow Medium & Large


Orb Collection

The Orb Collection emphasises the curvature and smoothness of simple spheres. Contemporary and minimal in the collection's design, this series is perfect to bring softness and tranquility to any room's ambience.

Minimal, not only in its form but its style, the glowing illumination lightens not just the room but the mood. The Orb Collection allows for endless possibilities whether it's a single impactful Orb or a cluster to create a statement interior wall composition.








Orb Mirror Medium, White


ORB MIRROR



Small / White LR.i01.54M.WH +LR.A03.S.WH



Small / Chrome LR.i01.54M.CH +LR.A03.S.WH




Small / Dark Bronze LR.i01.54M.DB +LR.A03.S.WH



Medium / White LR.i01.54M.WH +LR.A03.M.WH



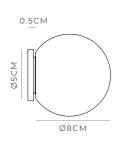
Medium / Chrome LR.i01.54M.CH +LR.A03.M.WH

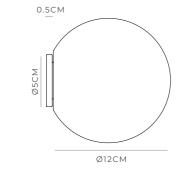


Medium / Dark Bronze LR.i01.54M.DB +LR.A03.M.WH

DESCRIPTION

Simultaneously contemporary and classic, the Orb Mirror Wall Light is versatile enough to compliment any space. Minimal, not only in its form but its style, the glowing illumination lightens not just the room but the mood. With its sphere, the white glass softens and diffuses the light. Suitable to use in bathrooms.





PRODUCT DETAILS

ApplicationIndoor Wall Light

Dimensions

Shade: Ø8cm (Small) or Ø12cm (Medium) Fixture: Ø5 x L0.5cm

Materials

Shade: Glass Fixture: Aluminium

Finishes

Shade: Satin White Fixture: White, Chrome or Dark Bronze

Light Source

G9 Max 3W LED

IP Rating


IP44

NOTES


The Orb mirror has a micro base and as such the electrical connection will need to be located in the wall behind the fitting.




ORB SHORT ARM




Small / White LR.i01.54A.WH +LR.A03.S.WH



Small / Chrome LR.i01.54M.CH +LR.A03.S.WH




Small / Dark Bronze LR.i01.54A.DB +LR.A03.S.WH



Medium / White LR.i01.54A.WH +LR.A03.M.WH



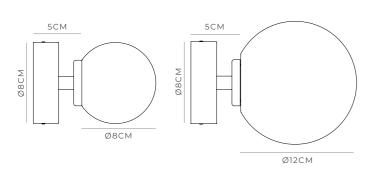
Medium / Chrome LR.i01.54A.CH +LR.A03.M.WH



Medium / Dark Bronze LR.i01.54A.DB +LR.A03.M.WH

DESCRIPTION

This variation of the Orb features a rounded base that protrudes from the wall in comparison to the Mirror Wall variation which sits flush onto the wall. Minimal in not only its form but style, the glowing sphere lightens not just the room but the mood. Suitable to use in bathrooms.



PRODUCT DETAILS

Application Indoor Wall Light

Dimensions

Shade: Ø8cm (Small) or Ø12cm (Medium) Fixture: Ø8 x L5cm

Materials

Shade: Glass Fixture: Aluminium

Finishes

Shade: Satin White Fixture: White, Chrome or Dark Bronze

Light SourceG9 Max 3W LED

IP Rating

NOTES


The Orb Short Arm Wall light can also be used as a ceiling light to add ambience to small bathrooms and nooks.



Orb Short Arm Medium, White

Orb Long Arm Medium, White

ORB LONG ARM



Small / White LR.i01.54B.WH + LR.A03.S.WH



Small / Chrome LR.i01.54B.CH + LR.A03.S.WH




Small / Dark Bronze LR.i01.54B.DB + LR.A03.S.WH



Medium / White LR.i01.54B.WH + LR.A03.M.WH



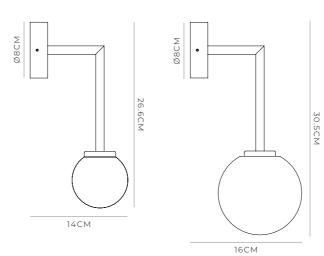
Medium / Chrome LR.i01.54B.CH + LR.A03.M.WH



Medium / Dark Bronze LR.i01.54b.DB + LR.A03.M.WH

DESCRIPTION

With its long arm, this variation from the Orb collection accentuates its placement within a space. It makes a statement yet still allows the focus to stay on the smoothness of the sphere. Its proportions showcase the harmonious balance between its diametrical forms. Suitable to use in bathrooms.



PRODUCT DETAILS

ApplicationIndoor Wall Light

Dimensions

Shade: Ø8cm (Small) or Ø12cm (Medium) Fixture: H19.5 x Ø8 x L12.5cm

Materials

Shade: Glass Fixture: Aluminium

Finishes

Shade: Satin White Fixture: White, Chrome or Dark Bronze

Light Source G9 Max 3W LED

IP Rating


NOTES

The long arm allows you to extend the light source placement which is especially useful when replacing existing wall lights. It can be used either up or downward facing.

Orb Sur Collection

The Orb Sur collection is set to command a place in the arena of classics. This collection of wall lights has the quintessential characteristics of the style and quality expected from a timeless and enduring design. Exuding poise and an understated charm, the metal frame encircles the perfect glass orb with variations in size and finish adding the necessary versatility required of such a multi-functional light.

A beautiful collection that carries an aura of sophistication and ease, lending its allure to any interior environment in which it is placed.







Orb Sur Small, White

ORB SUR



Small / White LR.i01.54e.M.WH LR.i01.54M.WH + LR.A03.S.WH




Small / Old Brass LR.i01.54e.M.OB + LR.i01.54M.WH + LR.A03.S.WH



Small / Iron LR.i01.54e.M.IRN + LR.i01.54M.DB + LR.A03.S.WH



Medium / White LR.i01.54e.M.WH LR.i01.54M.WH + LR.A03.M.WH



Medium / Old Brass LR.i01.54e.M.OB + LR.i01.54M.WH + LR.A03.M.WH



Medium / Iron LR.i01.54e.M.IRN + LR.i01.54M.DB + LR.A03.M.WH

Minimal and versatile

accessories. The Orb

Collection is modular

with a wide range of

an assortment of

possibilities.

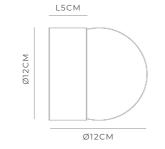
enough to be fitted with

NOTES

DESCRIPTION

Orb Sur Wall Light takes the classic glass sphere of the Orb collection and incorporates an aluminium frame, adding an extra element of depth to this most versatile wall light. The perfect sphere of opal glass emits a soft and diffused light and will sit comfortably in any interior setting.





PRODUCT DETAILS

Application Indoor Wall Light

Dimensions

Shade: Ø8cm (Small) or Ø12cm (Medium) Fixture: Ø12cm x L5cm

Materials Shade: Glass

Fixture: Aluminium (White) Brass (Old Brass & Iron)

Finishes

Shade: White

Fixture: White, Old Brass or Iron

Light Source G9 Max 3W LED

IP Rating IP44



Orb Sur Mini

ORB SUR MINI



White LR.i01.54e.S.WH + LR.i01.54M.WH + LR.A03.S.WH



Old Brass LR.i01.54e.S.OB + LR.i01.54M.WH + LR.A03.S.WH



LR.i01.54e.S.IRN + LR.i01.54M.DB + LR.A03.S.WH

NOTES

Minimal and versatile

accessories. The Orb

Collection is modular

with a wide range of

an assortment of

possibilities.

enough to be fitted with

DESCRIPTION

Orb Sur Mini Wall Light is miniature in form and exudes a contemoprary and mininal aesthetic. Taking Application the classic glass sphere of the Orb Collection, it incorporates an sleek aluminium frame. The perfect sphere of opal glass emits a soft and diffused light, ideal for any interior that requires discreet lighting.



PRODUCT DETAILS

Indoor Wall Light

Dimensions

Shade: Ø8cm (Small) or Ø12cm (Medium) Fixture: Ø12cm x L5cm

Materials Shade: Glass

Fixture: Aluminium (White) Brass (Old Brass & Iron)

Finishes

Shade: White

Fixture: White, Old Brass

or Iron

Light Source G9 Max 3W LED

IP Rating

IP44

Orb Dome Collection

Expanding on the timeless Orb
Collection is the Orb Dome, where a
half-sphere shade takes centre stage.
The Dome evokes a slightly more
impactful appearance. Notably in size,
but also in the way in which the form of
the Dome presents a contrasting
buoyant character.

While the emphasis remains on the curvature and smoothness of simple spheres, the Orb Dome collection is a perfect way to incorporate statement pieces to any interior while maintaining a contemporary and minimal flair.





ORB DOME MIRROR



White LR.i01.54M.WH + LR.A03.DM.WH



Chrome LR.i01.54M.CH + LR.A03.DM.WH



Dark Bronze LR.i01.54M.DB + LR.A03.DM.WH

ORB DOME SHORT ARM



LR.i01.54A.WH + LR.A03.DM.WH



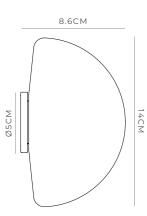
Chrome LR.i01.54A.CH + LR.A03.DM.WH



Dark Bronze LR.i01.54A.DB + LR.A03.DM.WH

DESCRIPTION

The Orb Dome Mirror Wall Light features a half-sphere shade and is versatile enough to complement any space. Minimal, not only in its form but its style, the glowing illumination lightens not just the room but the mood. With its dome, the white glass softens and diffuses the light beautifully. Suitable to use in bathrooms.



PRODUCT DETAILS

ApplicationIndoor Wall Light

Dimensions Shade: H14 x W14 x

L8.6cm

Fixture: Ø5 x L0.5cm

Materials Shade: Glass

Fixture: Aluminium

Finishes

Shade: Satin White Fixture: White, Chrome or Dark Bronze

Light Source G9 Max 3W LED

IP Rating

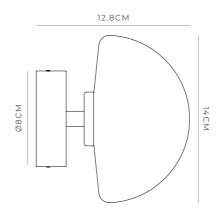
IP44

NOTES

The Orb Dome Mirror allows for endless possibilities whether its one single impactful Orb Dome or a cluster to create a statement interior wall composition.

DESCRIPTION

The Orb Dome Short Arm Wall Light features a rounded base that protrudes from the wall in comparison to the Mirror Wall variation which sits flush onto the wall. Minimal in not only its form but style, the glowing illumination lightens not just the room but the mood. Suitable to use in bathrooms.



PRODUCT DETAILS

ApplicationIndoor Wall Light

Dimensions

Shade: H14 x W14 x L12.8cm

Fixture: Ø8 x L5cm

Materials Shade: Glass

Fixture: Aluminium

Finishes

Shade: Satin White Fixture: White, Chrome

or Dark Bronze

Light SourceG9 Max 3W LED

IP Rating

NOTES

Versatile enough to compliment to any space, the Orb Dome Short Arm is simultaneously contemporary and classic.

ORB DOME LONG ARM



White LR.i01.54B.WH + LR.A03.DM.WH



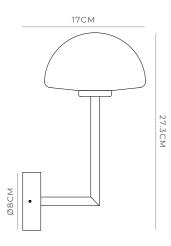
Chrome LR.i01.54B.CH + LR.A03.DM.WH



Dark Bronze LR.i01.54B.DB + LR.A03.DM.WH

DESCRIPTION

With its long arm, this variation from the Orb collection features a half sphere shade. It makes a statement yet still allows the focus to stay on the smoothness of the dome. Its proportions showcase the harmonious balance between its diametrical forms. Suitable to use in bathrooms.



PRODUCT DETAILS

Application
Indoor Wall Light

Dimensions Shade: H14 x W14 x L8.6cm

Fixture: H19.5 x Ø8 x L12.5cm

Materials Shade: Glass

Fixture: Aluminium
Finishes

Shade: Satin White **Fixture:** White, Chrome or Dark Bronze

Light Source G9 Max 3W LED

IP Rating

NOTES

The long arm transforms the Orb Dome from being an understated fixture to a statement piece by accentuating its craftsmanship and finish.

Can be installed with diffuser up or down facing.



Orb Dome Long Arm White



Lumina Collection

The Lumina Ceiling Light exemplifies modern elegance with its sleek profile and minimalist design. Each component is carefully designed to enhance a refined, sophisticated aesthetic. The Lumina collection is highly versatile, suitable for a variety of interior and exterior settings thanks to its IP65 rating, ensuring durability without sacrificing style.

Marrying form and function, the Lumina Ceiling Light effortlessly combines contemporary design with practical usability. Its minimalist style brings a touch of sophistication to any space, whether it's enhancing the ambiance of a living room or providing reliable illumination outdoors.



LUMINA

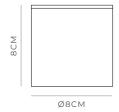


Textured Black LR.i04.16.S.BL

DESCRIPTION

Lumina Ceiling Light embodies modern elegance with its sleek profile and minimalist aesthetic. This contemporary range is designed for versatility, and suitable for indoor and outdoor setting with its IP65 rating.

Lumina seamlessly combines design and durability, enhancing any environment with its sophisticated presence.





Textured White LR.i04.16.S.WH

PRODUCT DETAILS

ApplicationIndoor or Outdoor
Ceiling Light

Dimensions H8 x Ø8cm

Materials Aluminium

FinishesTextured Black or
Textured White

Light Source GU10 Max 8W

IP-Rating

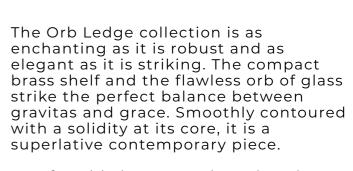
NOTES

Whether adorning your living room or enhancing your outdoor patio, Lumina delivers both style and functionality in a seamless package.





Orb Ledge Collection



Comfortable in any outdoor situation, it emits a welcoming wash of light that reaches out from its white glass shade. A truly versatile design, the Orb Ledge collection has a captivating charisma and timeless appeal.



ORB LEDGE



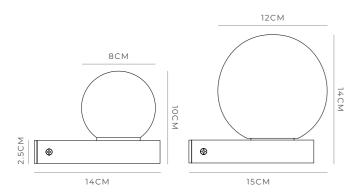
Small / Old Bronze LR.E01.54.DB + LR.A03.S.WH



Medium / Old Bronze LR.E01.54.DB + LR.A03.M.WH

DESCRIPTION

Orb Ledge Wall Light is a striking addition the iconic Orb collection. A versatile light that allows for an up or down configuration where the perfect white glass sphere is either perched above or hung below a simple ledge. A solid contemporary fixture with an Old Bronze finish that displays all the attributes of classic and enduring design.



PRODUCT DETAILS

Application Indoor Wall or Outdoor Wall Light

Dimensions

Small: H10 x W9 x L14cm Medium: H14 x W12 x L15cm

Materials

Shade: Glass Fixture: Brass

Finishes

Shade: White Fixture: Old Bronze

Light Source G9 Max 3W LED

IP Rating

NOTES

Available in a small and medium size and with an IP44 rating, making it ideal for outdoor and bathroom use.



Orb Ledge Small & Medium Old Bronze





Tuva

Round, Clear

from history. A vintage lantern reimagined for the modern day, with effortless beauty and functionality brought to the fore. Smooth curved lines bound with strong angular edges, simple shapes are at the core of this collection's abiding appeal and attraction. Crafted from solid brass, it has multiple glass options for

an elevated level of outdoor charm and

TUVA



Round / Clear LR.E01.77.ST + LR.E01.77.RND.CL



Round / Gloss White LR.E01.77.ST + LR.E01.77.RND.WH



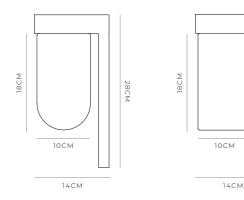
Flat / Clear LR.E01.77.ST + LR.E01.77.FLT.CL



Flat / Gloss White LR.E01.77.ST + LR.E01.77.FLT.WH

DESCRIPTION

Tuva Wall Light is a very modern take on a vintage marine style lantern light. With its solid brass fixture from which the glass shade hangs, this contemporary Wall Light wall light provides a perfectly proportioned and impressive feature.



PRODUCT DETAILS

Application Indoor and Outdoor

Dimensions H28 x W13 x L14cm

Materials Shade: Glass Fixture: Brass

Finishes


Shade: Clear or White Fixture: Old Bronze

Light Source E27 Max 9W LED

IP Rating IP44

NOTES

With options for clear or white glass and a round or flat shade, this versatile wall light is almost industrial in style yet carries an air of understated refinement.



Tuva Round, White

Lille Collection

The Lille Collection was inspired by traditional wall and pendant lights but puts a modern spin on this recognisable design. A contemporary interpretation of boxed lighting, the Lille collection is bold yet ambrosial with an Industrial allure.

The archetypal design of this collection leans towards a contemporary motif as seen by the Industrial-style brass finish. The bold lines seen in this design have been counteracted by soft curves. Strong and sturdy in its construction yet refined and versatile for a variety of spaces.



LILLE



Small / Clear LR.E01.73.004.CL



Small / Frosted LR.E01.73.004.FR



Medium / Clear LR.E01.73.005.CL



NOTES

of interiors.

Strong and sturdy in its

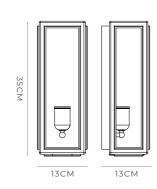
construction yet refined

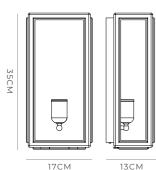
and versatile for a variety

Medium / Frosted LR.E01.73.005.FR

DESCRIPTION

The Lille Wall Light is a modern interpretation of a classic wall light. Its archetypal design leans towards a contemporary motif as seen by the Industrial-style brass finish.





PRODUCT DETAILS

Application Indoor and Outdoor

Wall Light

Dimensions

Small: H35 x W13 x L13cm Medium: H35 x W17 x L13cm

Materials

Shade: Tempered Glass Fixture: Brass

Finishes


Shade: Clear or Frosted Fixture: Old Bronze

Light Source

E27 Max 9W LED

IP Rating

IP44



Lille Medium, Clear



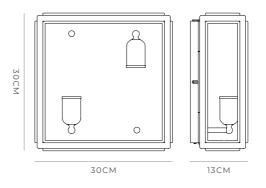
LILLE 2lt



Clear LR.i04.73.006.CL

DESCRIPTION

The Lille 2Lt Wall/Ceiling Light is a modern interpretation of a classic box light. Its archetypal design leans towards a contemporary motif as seen by the Industrial-style brass finish.



PRODUCT DETAILS

Application Indoor Wall or Ceiling Light

Dimensions H30 x W30 x L13cm

Materials

Shade: Tempered Glass Fixture: Brass

Finishes

Shade: Clear Fixture: Old Bronze

Light Source 2 x E27 Max 9W LED

NOTES

Lamp holders can be easily relocated to be side-by-side for wall light applications

Ceiling Canopy Collection

When we look for solutions to customise elements of our spaces, sometimes all it takes are some pretty smart accessories.


Elevate your lighting design with our selection of ceiling canopies, expertly crafted to enhance the functionality and aesthetics of your pendant lights. These versatile fixtures serve as the foundation for your lighting arrangements, providing essential support while adding a touch of elegance to your space.

130

CEILING CANOPIES



Single Canopy LR.A02.SCC.WH



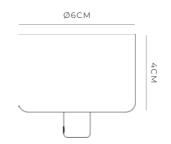
Ceiling Plate LR.A02.CP.WH

PRODUCT DETAILS

A sleek and versatile solution to elevate your lighting setup. Designed with simplicity and functionality in mind, this canopy offers a minimalist aesthetic while providing essential support for your pendant light.

Application Indoor Ceiling Canopy	Materials Aluminium
Dimensions	Finish
H4 x W6CM	Satin White

Maximum Load 2.5kg

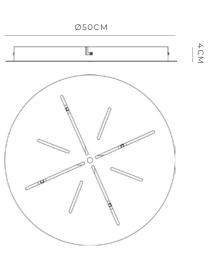


PRODUCT DETAILS


131

The plate can accommodate up to 8 pendant lights and the maximum fixture weight should not exceed 25kg. Ensure sufficient support is provided in the ceiling for the plate and pendants.

Application Indoor Ceiling Canopy	Materials Steel
Dimensions	Finish
H4 x W50CM	Satin Whit



RECESSED CANOPY

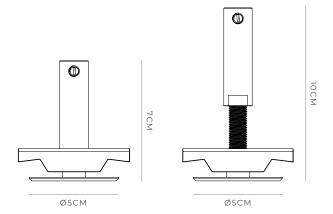




Recessed Canopy LR.A02.RRC.WH

DESCRIPTION

Nestled discreetly within your ceiling, the Recessed Canopy provides a sleek aesthetic that not only elevates the visual appeal of your pendant lights but for cluster installations, its unobtrusive presence allows your chosen pendant to shine as the focal point.



PRODUCT DETAILS

Application Indoor Pendant Light

Ø5CM

Materials Aluminium, Metal

Finish White

Maximum Load 8kg

Cut out size 3.5CM - 4.4CM

Ceiling Thickness 1CM - 2CM

NOTES

This lighting solution effortlessly combines form and function, bringing a touch of modern elegance to your lighting selection.



Recessed Canopy

CREDITS



ORB MAX PENDANT LIGHT

Pages: 14, 18

Photographer: Simon Whitbread Interior Design: Arthouse Projects

Pages: 16, 17

Photographer: Coastpark Creative Interior Design: Loni Parker

PARLOUR PENDANT LIGHT

Page: 31

Photographer: Sue Ferris Interior Design: Heidi Alberiti

DOVER PENDANT LIGHT

Page: 58

Photographer: Hayley Haynes Interior Design: Life Home Builders

BODE WALL LIGHT

Pages: 66, 69

Photographer: Pablo Veiga Interior Design: Tom Mark Henry

SHADOW WALL LIGHT

Page: 74

Photographer: Joel Noon

Interior Design: Vision Design Studio

ORB MIRROR WALL LIGHT

Pages: 77, 81

Photographer: Villa Styling Interior Design: Studio Lux

Pages: 78, 79

Photographer: Coastpark Creative Interior Design: Loni Parker

ORB LONG ARM WALL LIGHT

Page: 84

Photographer: Sue Ferris Interior Design: Heidi Alberiti

ORB SUR WALL LIGHT

Pages: 90, 91

Photographer: Coastpark Creative Interior Design: Loni Parker

LILLE WALL LIGHT

Page: 113

Photographer: Sue Ferris Interior Design: Heidi Alberiti

LILLE 2LT WALL LIGHT

Page: 114

Photographer: Pamment Projects Interior Design: Pamment Projects

LIGHTING REPUBLIC.